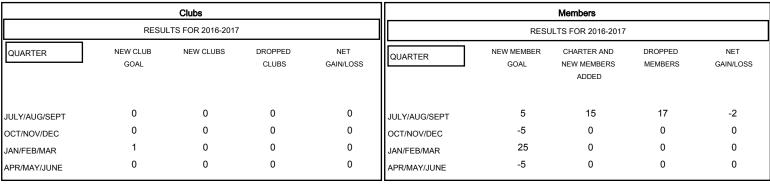


MONTHLY MEMBERSHIP PROGRESS REPORT

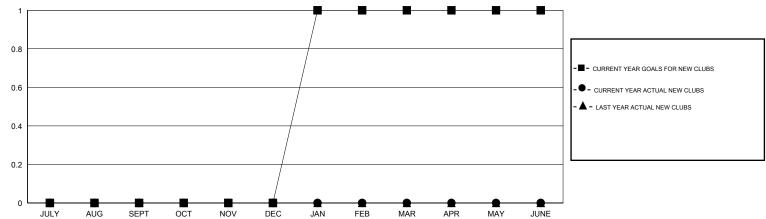
District 105SE

Results as of: 8/31/2016

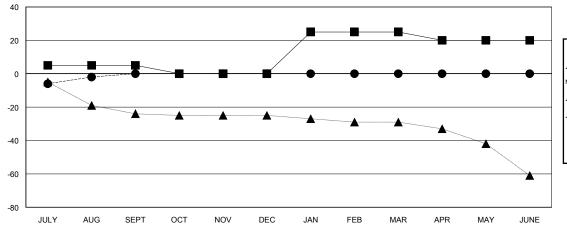
GMT: Ton Soeters LOCATION ENGLAND GMT CA 4



GOALS AND ACTUAL NEW CLUBS CUMULATIVE







-=-	CURRENT YEAR GOALS FOR NEW
МЕМВ	ERS

- CURRENT YEAR ACTUAL MEMBERS

- ▲ - LAST YEAR ACTUAL MEMBERS

DROPPED CLUBS: 0	8 CLUBS OF 64 ADDED 1 OR MORE NEW MEMBERS	
DROPPED MEMBERS		
DECEASED CLUB CANCELLED	5 0 12	CLICK HERE FOR HEALTH ASSESSMENT DATA
TOTAL	17	

GENDER DISTRIBUTION			
MALE	1,130 (72.30%)		
FEMALE	433 (27.70%)		

NON-HEAD OF HOUSEHOLD

FAMILY UNIT MEMBERS 190
HEAD OF HOUSEHOLD 95

95